



NTO Drew University 2020-2021 www.intostudy.com/drew

About

Drew University



YOUR EDUCATION, YOUR WAY.

Drew University is focused on experiential learning where you will benefit from personal relationships with your professors, practical-learning programs and a deep-rooted culture of collaboration within the greater community.



want to pursue just yet. Liberal arts at Drew allows you to dabble in a few different subjects and make an informed decision on what you would like to do, without losing any time towards graduation."

Chipo Held multiple internships with Regiments Capital and participated in the Wall Street Program during his

CHIPO, South Africa

Why Choose Liberal Arts?

A liberal arts education equips you with skills for a lifetime of great career opportunities. Enjoy out-of-the-classroom experiences and customized academic programs that help you design your own university experience.

- Guaranteed career preparation for now and the future
- Small class sizes mean close relationships with faculty and mentors
- Nine combined-degree programs
- Pre-professional programs in law, medicine/health, engineering and more
- New York City Semester programs, internships, real-world experience

The INTO Drew Advantage

Drew University partners with INTO to create a support system for international students. We offer Academic English, International Year One, Undergraduate Transfer Program, Graduate Pathway and Direct Entry programs where you will work alongside your American peers and earn credit towards your degree while improving your English skills. After successful completion of your program you will be able to progress to a Drew degree program. INTO Drew is located on campus and provides students many services including:

- Personalized academic coaching, language and cultural support
- Visa and Immigration Support
- Learning Resource Center
- · Conversation Partners Program
- Family Friendship Program and Tilghman Executive Roundtable

Undergraduate and Graduate Progression Rates 2017-18

92% of all Pathway students were eligible to progress at Drew in 2017-18. Eligible students are those who successfully completed the Pathway program and qualified for admission as degree-seeking students. Enrolled students are those who enrolled as degree-seeking students in their next term of degree study at Drew university.

96% overall student satisfaction

92.0% Eligible Students

91.3% ENROLLED

CEOs with Liberal Arts Degrees:

HOWARD SCHULTZ, Starbucks JOHN MACKEY, Whole Foods SUSAN WOJCICKI, YouTube

OPRAH WINFREY, Harpo Productions and Oprah Winfrey

Fast Facts

- Founded: 1867
- Enrollment: 2,000+
- International Students: 370
- Countries Represented: 50+
- Bachelor's Degrees: 37
- Campus Size: 186 acres







Virtual Campus Tour

Take a campus tour from home with Drew's Virtual Tour at www.drew.edu/tour

Learn in the City

The train station is just a five-minute walk from campus and a 45-minute commute to New York City. Make the city your classroom and explore:

- Empire State Building, Statue of Liberty, Times Square, Central Park
- · Shopping on Fifth Avenue
- Watch a Broadway show
- Internship opportunities with high-profile companies
- Mentorship opportunities with leading global experts

Internships

Madison is only 48 kilometers from New York City—an area filled with career prospects. Earn academic credit in an internship that prepares you for your career. Our MS programs in finance and data analytics have built-in and guaranteed internships.



Graduates go to work for the following **Big-Name Companies**

- Coca-Cola

- Morgan Stanley

New York Life

Ralph Lauren

- Wells Fargo Advisors

Alumni have continued their education at

Top-Ranked Graduate Schools

- Harvard University #2
- Columbia University #3
- Stanford University #7
- Johns Hopkins University #10 • New York University - #30
 - Boston University #42

U.S. News & World Report 2019

4 | INTO Drew University 2020-2021 About Drew University | 5

Live in the Forest



Explore Madison and New Jersey

The campus is located just around the corner from downtown Madison where you will find its Food Network-famous cafés, cute shops and an excellent music scene. Just an hour away you will find:

- Beaches and boardwalks of the Jersey Shore
- Ski resorts of the Pocono Mountains
- The Great Swamp National Wildlife Refuge
- Meadowlands Sports Complex
- Delaware Water Gap National Recreation Area
- Three major airports



Madison is home to one of the largest concentrations of pharmaceutical and telecommunications corporate headquarters and research centers.



Madison, New Jersey is ranked one of the safest towns in the state.

Safewise 201

Housing and Dining

On-Campus Housing

Program	REQUIRED*	NOT REQUIRED
Academic English (AE)**	•	
AE + International Year One (IYO)**	•	
IYO	•	
AE + Undergraduate Transfer Program (UTP)**	•	
UTP		
Undergraduate Direct	•	
AE + Graduate Pathway (GPW)		
GPW		
Integrated Masters Program		
Graduate Direct		

Students may live off campus during their third year at Drew University, contingent on the fact that they have completed their Pathway program. On-campus housing is available for graduate students on a first-come, first-serve basis. Housing is available to undergraduate students for all four years.

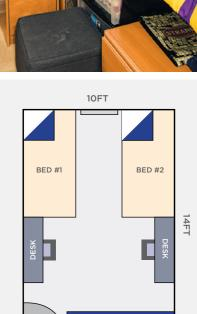
On-Campus Housing

Some of the benefits to living on campus are:

- 24-hour on-site support with a member of student services team living in the first-year dorms
- Live with your peers—90% of the student population lives on campus
- Convenient locations close to classrooms, libraries and campus facilities
- Lounges with televisions and games like billiards and table tennis
- A diverse living-learning environment

Meal Plan

All on-campus housing options include a meal plan. Students living off campus will have the option of purchasing a meal plan when they arrive.



Double Room, Shared Bathroom for Undergraduate Students

Each room is shared by two students and with a shared bathroom. There are more housing options after year one and for graduate students (based on availability).





6 | INTO Drew University 2020-2021 Housing and Dining | 1

^{*}Students are required to live on campus for four semesters.

^{**}Students are required to live on campus for the duration of the INTO Program.



WE INVEST...























Launch Your Career. Launch Your Life.







Drew syncs career development with rigorous academics and a powerful community. With Launch, you'll receive career development support throughout your four years at Drew.

Two Guaranteed Real-World Experiences

- Conduct research alongside world-class scientists and faculty experts
- Manage actual investments made with real money
- Intern at a top company in NYC
- Produce a play with a professional theatre company
- Visit the United Nations to meet members of the UN Secretariat

Mentor Connections That Matter

- Join guaranteed career communities with mentors customized for your
- Get advice and personalized recommendations from a network of more than 25,000 alumni, faculty and industry leaders
- Build connections throughout your degree program that you will use to secure opportunities throughout your life

Launch Tools

- Jumpstart career planning in your first year with the for-credit Launch workshop
- Utilize the online Launch tool throughout your academic program to track and show employers how you are developing market-ready skills
- Graduate with a career-ready Launch transcript to showcase your experiences and land a life-changing opportunity



It is safe to say that without the wonderful support of Drew University, especially the help of my mentor Professor Tomljanovich, I would not be sitting at my desk in lower Manhattan working in corporate finance and getting to look out at the New York City skyline every day."

Former Specialist and analyst at NASDAQ Class of 2018

...IN YOUR FUTURE.

Internships, NASDAQ & Oppenheimer Group

ESL tutor for resettled Middle Eastern high

Wall Street Semester



Microeconomics and macroeconomics tutor



Mentored by Professor Marc Tomljanovich



Omnicron Delta Epsilon (Economics Honor Society)





Research assistant to Professor Jennifer Kohr



Externship, Tumblr



President, International Students Association



HOW THE NEW YORK SEMESTERS WORK

Kick off your career at some of the city's most powerful spaces. You will earn academic credit and make meaningful connections for your future. Drew's New York City semester programs have been recognized as innovations in higher education, and students in any major can enroll. Whether you pursue a semester related to your degree or explore something new, you will:

- Go into NYC twice a week (five times per week for Summer programs).
- Spend the morning learning in a Drew-NYC classroom.
- Apply what you learn in a real-world setting.
- · Network with experts.

Find out more about the New York City Semesters: www.Drew.edu/globaled/nyctrec



44

During Drew's Wall Street Semester, I met a Senior Analyst from JP Morgan who was a Drew graduate. We exchanged business cards and he helped me with my résumé and how to apply for some internships. It was a great start in Economics for me."

Xumai, China Master's of Finance at Boston College Class of 2018



Semester on Wall Street

Gain a strong understanding of how markets work in the center of global financial markets.

- · Make lower Manhattan your classroom.
- Visit investment firms and hedge funds like Goldman Sachs, BNY Melon and BlackRock, as well as NASDAQ, NYSE and the Securities and Exchanges Commission.
- Students who participated in this semester have been employed right after graduation with major NYC finance firms.

Semester on the United Nations

Learn about the inner workings of the UN and discuss the issues reshaping the international community.

- This is the oldest UN program in the United States with over 50 years working with the UN.
- The classroom is across the street from the UN General Assembly.
- Visit the UN Security Council, General Assembly, international ambassadors and delegates, NGO's (Red Cross, World Vision etc.).

New York Theatre Program

This year-long program partners with a professional theatre company to help you create an original piece to premiere in New York City and at Drew. This program is open to all majors and minors in the theatre and dance department.

- Learn theatre history through tours and museum visits.
- Get inspired by attending Broadway productions.
- · Participate in hands-on workshops to learn new techniques.

Semester on Communications and Media

The Communications and Media semester will teach you how firms both big and small help create messages that shape identities and personalities for their companies, organizations and products.

- · Take classes in our Madison Avenue classroom.
- Visit public relations firms (Peppercomm, Ruder Finn) broadcast companies (ABC, CBS) print media outlets (*The New York Times*, *Time Magazine*) and top companies like Google, Bloomberg and Twitter.

Semester on Social Entrepreneurship

Visit foundations, government offices and nonprofit organizations to examine their role in addressing social problems.

- Learn how nonprofits still meet bottom lines while making a difference in their community.
- Visit non-governmental organizations like The Ford Foundation, MoMA, The MET, and other non profits.
- Complete a semester-long management project with a non-governmental organization.

Semester on Contemporary Art

Get involved in the New York contemporary art scene. This program is required for all art and art history majors.

- There is no classroom in this semester! You will be on the move visiting emerging art studios to some of the biggest art museums in NYC.
- Network with art dealers and brokers, gallery owners and curators.







New York City Semester Programs | 11

Combined Degree Programs

Drew has partnered with prestigious US universities that put students on the fast track to earning multiple degrees in a variety of fields. By choosing a combined degree program, students diversify their experience and strengthen their abilities to find employment opportunities.

Columbia University

in New York City

Columbia University is one of the world's most important centers of research and offers a distinctive environment for quality education. This program leads to a BA from Drew and BS in engineering from Columbia.

Wake Forest University

in Winston-Salem, North Carolina

Wake Forest University is one of the nation's most respected private schools recognized for its outstanding academic reputation and challenging liberal arts curriculum. This program offers a combined degree with a BA from Drew and MA in management from Wake Forest (excludes Drew business majors).

in National Universities U.S. News & World

Best Global Jniversities J.S. News & World Report 2019 Student Progression Success In the past five years, 11 students have successfully progressed to Columbia, eight of which were internationa



#38

Best Undergraduate
Business Programs
U.S. News & World Report 201



Washington University

in St. Louis

Washington University in St. Louis is among the world's leaders in teaching, research, patient care and service to society. This program leads to a BA from Drew and BS in engineering from Washington University in St. Louis. You can stay for an additional ear to earn your master's degree in engineering with guaranteed scholarships.







Drexel University

in Philadelphia, Pennsylvania
This program offers a combined degree with a BS from
Drew and BS in nursing or MS in nutrition/dietetics
from Drexel.



Stevens Institute of Technology

in Hoboken, New Jersey

This program offers a combined degree with a BA from Drew and MS in software engineering from Stevens.



Seton Hall Law School

in New York City

This program offers a Combined Degree with a BA from Drew and JD in law from Seton Hall.







LEARN MORE TODAY

To learn more about Drew's combined degree programs and requirements, please visit drew.edu/combined

12 | INTO Drew University 2020-2021 Combined Degree Programs | 13



Unique Science Opportunities

Drew offers science majors an unparalleled research experience that gets you in the field as early as your first year of undergraduate study. We offer several science opportunities designed to help you explore the world of science by experiencing it firsthand.

RISE Program

This one-of-a-kind science research program gives you a fantastic chance to work in the lab with industrial scientists known as RISE fellows and engage with the professional science community as an undergraduate—an experience typically reserved for postgraduate students at other universities.

You will work in the Charles A. Dana Research Institute, engaging in relevant research while using the same analytical tools you would use as a professional. This includes liquid chromatography and high-field nuclear magnetic resonance spectroscopy.

- RISE fellows include Dr. William Campbell, who won the 2015 Nobel
- RISE was recognized as an innovation in higher education by the

Pre-Med: Your Path to Medical School

Drew provides you with opportunities in research and clinical internships that are essential for admission to medical school. Pre-med students will receive custom support from both an academic advisor and a member of the National Association of Advisors for Health Professionals. Our students' acceptance rate into medical school is 15 percentage points higher than the national average.

Work-Study with Morristown Medical

In this work-study semester, you will gain valuable knowledge by shadowing emergency room physicians. Explore firsthand what it takes to be a doctor before applying to a medical program.

Drew Summer Science Institute

Join the Drew Summer Science Institute and get paid to conduct research. Learn from a faculty mentor in an intensive six-week program and work on current, real-world research that matters.

- Spend 40 hours per week on research alongside faculty or RISE fellows.
- · Receive free on-campus housing throughout the program, budget for lab supplies and stipend.



I did research over two summers and during each semester, built a research proposal and created a scholarship paper. I worked with about six Drew faculty members on this, a lot of individualized attention. I got the scholarship and had a lot of support from Drew to do so."

ACADEMIC PROGRAMS >>>



PE Pre-Engineering

FIND YOUR DEGREE. With a wide range of subject areas and admissions options, you can find the perfect degree for your chosen career. You can choose to apply for direct entry to the university or for a Pathway program that provides extra academic, language and cultural support. From the day you apply to the day you graduate, we are here to help you succeed every step of the way. Flip to the back cover to learn how to apply.

International Year One

Indicates the undergraduate Pathway program that should be taken to progress to an undergraduate academic program. This program is also available through direct admission.

MC Media and Communications **BS** Riomedical Sciences NS Natural Sciences

BU Business GE General

Undergraduate Majors

drew.edu/academics/undergraduate-studies/majors-and-minors

Anthropology	GE
Art	AR
Art History	AR/G
Biochemistry and Molecular Biology	BS/NS
Biology	BS/NS
Business	BU
Chemistry	BS/NS
Chinese Studies	GE
Classics	GE
Communications and Media	GE/MC
Computer Science	NS/PE
Creative Writing	GE
Economics	BU/GE
Engineering Physics [Dual degree program with Columbia University and Washington University in St. Louis, visit drew.edu/engineering for more details]	PE
English	GE/MC
Environmental Science	NS
Environmental Studies and Sustainability	NS
French	GE
German Studies	GE
History	GE
International Relations	GE
Italian Studies	GE
Liberal Arts	AR
Mathematics	NS/PE
Music	AR
Neuroscience	BS/NS
Pan-African Studies	GE
Philosophy	GE
Physics	NS/PE
Political Science	GE
Psychology	GE
Public Health	BS/NS
Religion, Comparative	GE
Sociology	GE
ociology	
Spanish	GE
	GE AR
Spanish	

▶ Designated STEM degree by the US Department of Homeland Security

Graduate Majors					
Education					
▶ Finance					

Minors

▶ Data Analytics

The following minors can be added to any of the

undergraduate majors listed to the left.	
American Studies	
Applied Leadership	
Applied Performance (Theatre & Dance)	
Archaeology	
Arts Administration and Museology	
Dance	
Data Science	
European Studies	
Film Studies	
Holocaust Studies	
Humanities	
Italian	
Jewish Studies	
Latin American Studies	
Law, Justice and Society	
Linguistic Studies	
Medieval Studies	
Middle East Studies	
Photography	
Russian	
Statistics	
Western Heritage	
World Literature	
Writing	

Combined Degree Programs

Business Management
Education
Engineering
Environmental Management
Law
Nursing
Nutrition/Dietetics
Software Engineering

Pre-Professional Programs

Must be combined with a major
Pre-Engineering
Pre-Law
Pre-Medicine/Health
Pre-Dental
Pre-Nursing
Pre-Occupational Therapy/Pre-Physical Therapy
Pre-Pharmacy

14 | INTO Drew University 2020-2021 Academic Programs | 15

UNDERGRADUATE ADMISSIONS >>

We offer several routes to admission. With more than 30 bachelor's degrees, 61 minors and flexible study plans and start dates throughout the year, we'll help you find the option that's right for you.

There's no need to stress about where you start; just focus on where you're going. You can complete your degree at any stage. We don't design our programs for one type of student; our programs are built for everyone. Where you will begin depends on your grades and English level. Where you end up is where you want to be, graduating with a bachelor's from Drew University.

→ **DIRECT ENTRY:** If you meet the academic and English language requirements for your degree program, you can apply directly to Drew University.

To apply, you will need the following required documents: declarations, high school transcripts, university transcripts (for transfer applicants), proof of degree, accounting of time, passport and English test score. An application fee may apply. For more information, visit www.drew.edu/admissions-aid/ undergraduate-admissions/international-admissions

→ INTERNATIONAL YEAR ONE: International Year One allows you to begin earning credits toward your degree even if you don't meet the academic and English requirements for direct entry. You will receive additional support to help you succeed and progress to your degree path so you can graduate at the same time as direct entry students. The length of the Pathway program you enter will be determined by your English language scores. For more information, visit www.intostudy.com/drew/programs

Entry Requirements					
Program	DIRECT	INTERNATIONAL YEAR ONE			
		4-SEMESTER	5-SEMESTER		
Program	Secondary/High school diploma	High school diploma			
requirements	Additional materials may also be required				
Minimum GPA Equivalent	3.0	2.5	2.5		
TOEFL IBT	80 (18 subscores)	60 (11 minimum subscore)	50 (10 minimum subscore)		
IELTS	6.5 (6.0 subscores)	5.5 (5 minimum subscore)	5.0 (4.5 minimum subscores)		
IELA	176 (169 subscores)	162	154		
Duolingo	105	90	75		
Academic English	Level 6	Level 4	N/A		

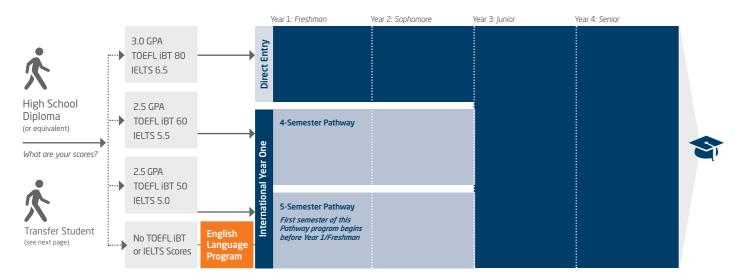
Note: Entry requirements are subject to change and may vary by program.

Institutional Code TOEFL: 2193 SAT: 2193 ACT: 2550

Dates		
PROGRAM	DIRECT	INTERNATIONAL YEAR ONE
Start Dates	Fall 2020: Aug 2020 Spring 2021: Jan 2021	Fall 2020: Aug 16, 2020 Spring 2021: Jan 13, 2021 Summer 2021: May 19, 2021

→ ENGLISH LANGUAGE PROGRAM: If you do not meet the direct or International Year One entry requirements, you can enter our Academic English program to improve your academic and language skills. Once you have achieved the required language level, you can progress to International Year One or enter your degree program directly. Learn more on page 21.

Undergraduate Degree Program



International Year One Programs

*Estimated Credits remaining after Pathway/Total credit hours needed to complete degree

**For English Language tests subscores, please see entry requirements table on previous page.

Semester		Start Dates		Credits*		Requirem School Dip		ired for al	l programs	All GPA	ession Requirements: As are minimum cumulative otherwise noted
Jemester	Fall	Spring	Summer	Credits	GPA	TOEFL iBT	IELTS	IELA	Duolingo	GPA	Other
Arts											
5-Semester	•	•	•	60/129	2.5	50	5.0	154	75	2.5	N
4-Semester	•	•		64/129	2.5	60	5.5	162	90	2.5	No grade below C-
Biomedical Sc	iences										
5-Semester	•		•	60/129	2.5	50	5.0	154	75	2.5	No grade below C-
4-Semester	•	•		64/129	2.5	60	5.5	162	90	2.5	IND BLADE DEIOM C-
Business											
5-Semester	•		•	60/129	2.5	50	5.0	154	75	2.5	
4-Semester	•	•		64/129	64/129 2.5	60	5.5	162	90	2.5	No grade below C-
General											
5-Semester	•		•	60/129	2.5	50	5.0	154	75	2.5	
4-Semester	•	•		64/129	2.5	60	5.5	162	90	2.5	No grade below C-
Media & Comr	nunicati	ions									
5-Semester	•	•	•	60/129	2.5	50	5.0	154	75		
4-Semester	•	•		64/129	2.5	60	5.5	162	90	2.5	No grade below C-
Natural Science	ces										
5-Semester	•	•	•	60/129	2.5	50	5.0	154	75		
4-Semester	•	•		64/129	64/129 2.5	60	5.5	162	90	2.5	No grade below C-
Pre-Engineeri	ng										
5-Semester	•	•	•	60/129	2.5	50	5.0	154	75	2.5	N
4-Semester		•		64/129	2.5	60	5.5	162	90	2.5	No grade below C-

US UNDERGRADUATE EDUCATION SYSTEM

To graduate with your 4-year undergraduate degree, you will need to take the following classes:

Core classes: General education courses can include English composition, social sciences, humanities, history, mathematics and natural/physical science. These are typically taken at the beginning of your degree.

Major classes: These classes will be about the specific field of study you chose. They are typically taken toward the last part of your degree.

Entry and progression requirements are subject to change and may vary by program.

4-Semester Pathway	Degree Progra	am Components		Program Information
Fall: August 16, 2020 Spring: January 13, 2021		rogram ply from Pathway maining toward degree		
Entry Requirements	Semester 1	Course Title	Credit Hours	Progression Requirements
cademic Requirements	EAP 101	English for Academic Purposes I (Reading/Writing)	4	Minimum 2.5 GPA in the
In-country equivalent of 2.5 high	EAP 102	English for Academic Purposes I (Listening/Speaking)	4	Pathway program
school GPA on a 4.0 scale	AMST 101	American Popular Culture	4	No grade below C-
anguage Requirements	ECON 101	Microeconomics	4	Notes
• TOEFL iBT 60 (11 minimum subscores)		Tota	16	Students must maintain 2.0 GPA per
IELA 162 (154 minimum subscores) IELTS 5.5 (5.0 minimum subscores)	Semester 2	Course Title	Credit Hours	 semester to remain in good academic standing. Semester 3 will always commence
Duolingo 90	EAP 201	English for Academic Purposes II (Reading/Writing)	4	in the fall. During the second year of the Pathway program, students will select a wel
Buomingo 30	EAP 202	Public Speaking	4	rounded set of courses with the help of thei
	ECON 102	Macroeconomics	4	academic advisor.
	SOC 101	Introduction to Sociology or	4	These courses are generally delivered by INTO Drew and are for Pathway
	ANTH 104	Cultural Diversity	4	students only.
	DREW 110	Launch Workshop: Preparation for Career and Academic Success	1	
		Tota	17	
	Semester 3	Course Title	Credit Hours	_
	WRTG 101	College Writing for ESOL	4	
	MATH 117	Introductory Statistics	4	
	BST 115	Fundamentals of Financial Accounting	4	
	Humanities	General education course	4	
		Tota	16	
	Semester 4	Course Title	Credit Hours	<u> </u>
	ECON 301	Intermediate Microeconomics	4	
	REL 214	Business Ethics or	4	
	SOC 217	The Sociology of Management	4	
	Elective	College Elective	4	
	Elective	College Elective	4	
		Tota	16	

INTO Drew University 2020-2021 Undergraduate Admissions | 17



UNDERGRADUATE TRANSFER PROGRAM >>

Have you earned credits from another college or university and want to transfer to a US university? You can transfer directly into Drew University or choose our Undergraduate Transfer Program (UTP) which is specifically designed to support international students through the process of transferring.

Entry Requirements		
Program	Direct Transfer	Undergraduate Transfer Program
Program Length	N/A	2-Semester
Start Dates	Fall: Aug 2020 Spring: Jan 2020	Fall: Aug 16, 2020 Spring: Jan 13, 2021
GPA	3.0	2.5
TOEFL iBT	80 (18 subscores)	60 (11 minimum subscores)
IELTS	6.5 (6.0 subscores)	5.5 (5.0 subscores)
IELA	176	162 (154 minimum subscores)
Duolingo	105	90
Minimum Transfer Credits	24	30
Maximum Transfer Credits	80	64

Entry requirements are subject to change and may vary by program.

Why Choose UTP?

Choosing UTP provides a customized, cost-effective path to your bachelor's degree. Before your program starts, Drew will provide you with an estimate of credits that will transfer to the university. Once you arrive on campus, our friendly staff will be available to help you transition into life at a US university. You will also have access to helpful resources including academic, English language and cultural support. If you do not meet the English language entry requirements for the UTP, you can enter our Academic English program before progressing to either the UTP or direct transfer to Drew.

UTP Benefits

- Transfer of credits from your college or university-level classes to your degree.
- Receive customized curriculum of university credit-bearing courses.
- Quick turnaround time for offer (5-7 business days).
- Unofficial Pre-arrival Credit Evaluation (15 additional business days after receiving offer letter).
- Guaranteed progression to any undergraduate program upon successful completion of your UTP.
- Academic advising throughout the program including progression and student success advisors.

Undergraduate Transfer Program Start Dates					
	Fall: Aug 16, 2020	Spring: Jan 13, 2021			
Arts	•	•			
Biomedical Sciences	•	•			
Business Studies	•	•			
General	•	•			
Media and Communications	•	•			
Natural Sciences	•	•			
Pre-Engineering	•	•			

2-Semester program

GRADUATE ADMISSIONS >>

Drew offers master's degrees in finance, data analytics and education to help further your education in your desired career path.

→ Direct Entry: If you meet the academic and English language requirements for your degree program, you may apply directly to Drew University.

To apply, you will need the following required documents: declarations, university transcripts, proof of degree, personal statement, passport and English test score. An application fee may apply.

Graduate degrees are competitive, and an extensive review of your application will be done, please expect a longer turnaround for an admissions decision. For more information, visit www.drew.edu/admissions-aid/graduate-admissions/international-admissions

- → Integrated Master's Program: Our Integrated Masters Program (IMP) is designed for students who meet direct entry English requirements but could benefit from academic support. The curriculum consists of three classes that count towards your degree plus a fourth class that focuses on graduate research, academic success skills and how to navigate the US higher education system. IMP is one-semester long and allows students to automatically continue in their degree program with good academic standing.
- → **Graduate Pathway Programs:** Our Graduate Pathway programs allow you to begin earning credits towards your degree even if you do not meet the direct entry requirements. The program will help build the academic foundation and essential English language skills you need to successfully move on to your master's degree. The length of the Pathway program is two semesters. For more information, visit www.intostudy.com/drew/programs
- → English Language Program: If you do not meet the direct, Graduate Pathway or IMP entry requirements you can enter our Academic English program to improve your academic and language skills. Once you have achieved the required language level, you can progress to the Graduate Pathway Program or enter your degree program directly. Learn more on page 21.

Entry Requirements						
Program	DI	RECT	GRADUATE PATHWAY			
	DIRECT ENTRY	INTEGRATED MASTER'S PROGRAM	2-SEMESTER			
Program requirements	Undergraduate degree	Undergraduate degree	Undergraduate degree			
Minimum GPA Equivalent	3.0	2.5	2.5			
TOEFL IBT	80	80	65 (14 subscores)			
IELTS	6.5	6.5	5.5 (5.0 subscores)			
IELA	176	176	169			
Duolingo	105	105	95			
Academic English	Level 6	Level 6	Level 4			

Note: Entry requirements are subject to change and may vary by program.

Dates	DIRECT	INTEGRATED MASTERS PROGRAM	GRADUATE PATHWAY
Start Dates	Fall 2020:	Fall 2020:	Fall 2020:
	Aug 2020	Aug 18, 2020	Aug 18, 2020
	Spring 2021:	Spring 2021:	Spring 2021:
	Jan 2021	Jan 13, 2021	Jan 13, 2021

Institutional Code | TOEFL: 2193 | GRE: 2193 | GMAT: 0GP-2M-48

Graduate Pathway Programs

*Estimated Credits remaining after Pathway/Total credit hours needed to complete degree

**For English Language tests subscores, please see entry requirements in table above.
Tor english canguage tests subscores, pieuse see entry requirements in tubic ubove.

Semester	Start	Dates	Credits*		Requirements: lor's degree required for all programs	NTS:		Progression Requirements: All GPAs are minimum cumulative unless otherwise noted			
				GPA	Undergraduate degree	TOEFL IBT	IELTS	IELA	Duolingo	GPA	Other
Data Analytics											
2-Semester	•	•	18/30	2.5	Undergraduate degree with and a single class (module) in Statistics and Computer Programming	65	5.5	169	95	3.0	No grade below B No GMAT required
Education											
2-Semester		•	21/33	2.5	Undergraduate degree comparable to a 4-year US Bachelor's degree	65	5.5	169	95	3.0	No grade below B No GRE required
Finance											
2-Semester	•	•	30/42	2.5	Undergraduate degree comparable to a 4-year US Bachelor's degree	65	5.5)	169	95	3.0	No grade below B No GMAT required

Semester	Start Dates		Credits*	Entry Requirements: Integrated Master's Program						
Fall Sprin				GPA	PA Undergraduate degree TOEFL iBT		IELTS	IELA	Duolingo	
IMP - MS Data Analytics										
1-Semester	•	•	21/30	2.5	Undergraduate degree with a single class (module) in Statistics and Computer Programming	80	6.5	176	105	
IMP - MS Fina	ince (wi	ith Non-E	Business/Eco	nomics L	Indergrad)					
1-Semester		•	33/42	2.5	Undergraduate degree comparable to a 4-year US Bachelor's degree	80	6.5	176	105	
IMP - MS Finance (with Business/Economics Undergrad)										
1-Semester	•		24/33	2.5	Undergraduate degree in business or economics comparable to a 4-year US Bachelor's degree	80	6.5	176	105	

Entry and progression requirements are subject to change and may vary by program.

INTO Drew University 2020–2021

[SAMPLE GRADUATE PATHWAY PROGRAM] Data Analytics 2-Semester Pathway Degree Program Components **Program Information** 30 credit hour program Fall: August 18, 2020 Spring: January 13, 2021 12 credit hours apply from Pathway 18 credit hours remaining toward degree Entry Requirements Course Title Credit Hours Progression Requirements for Pathway Semester 1 • 3.0 GPA · Undergraduate degree with equivalent of EAP 501 Graduate Skills I: Reading and Writing 2.5 GPA out of 4.0 No grades below B EAP 502 Graduate Skills I: Listening and Speaking • Course prerequisites: Statistics and Degree Requirements for IMP Computer Programming DATA 501 Data Analytics: Introduction, History, and Case Studies Language requirement: DATA 503 Applied Regression Analysis No grades below B TOEFL iBT 65 (14 subscores)IELTS 5.5 (5.0 subscores) Total 12 • IELA 169 Semester 2 Course Title Credit Hours Duolingo 95 EAP 503 Graduate Skills II: Reading & Writing 1 Courses can be waived based on prior **EAP 504** Graduate Skills II: Listening & Speaking university experience DATA 551 Modeling and Stimulation 2 Housing not required or guaranteed but open depending availability DATA 601 Statistical Machine Learning These courses are generally delivered through the INTO Center and are for Pathway/IMP students only. Total 12 Integrated Masters Program (IMP) **Degree Program Components** 1-Semester 30 credit hour program 9 credit hours apply from Pathway Fall: August 18, 2020 21 credit hours remaining toward degree Spring: January 13, 2021 **Entry Requirements** Semester 1 Course Title **Credit Hours** Undergraduate degree with equivalent of EAP 510 Integrated Skills for Graduate Students 2.5 GPA out of 4.0 DATA 501 Data Analytics: Introduction, History, and Case Studies · Course prerequisites: Statistics and Computer Programming DATA 502 Data Visualization and Communication Language requirement: DATA 503 Applied Regression Analysis TOEFL iBT 80 • IELTS 6.5 • IELA 176

• Duolingo 105

The Academic English program at Drew prepares you for university study in the US. You will receive high-quality English language instruction and the academic skills needed to succeed at Drew.

What You Will Learn

- Understand US values in an academic setting.
- Present spoken and written ideas accurately and effectively in English.
- Write research papers with proper use of citations and references.
- Read, understand and critically evaluate academic texts.

ACADEMIC ENGLISH >>

- Understand and use vocabulary common to academic disciplines.
- Take useful and accurate notes in academic lectures and presentations.

Estimated Academic English (AE) Level Based on Test Scores

All students take a placement test during Orientation to determine their AE level. The table below shows your estimated level of AE is based off your standardized test scores.

Estimated AE Level	TOEFL iBT	IELTS	IELA	Duolingo
1	<32	<3.5	<141	<55
2	33-40	4	142	55
3	41-49	4.5	147	65
4	50-59	5	154	75

Key Program Facts

Minimum enrollment of one term

Fall, Spring and Summer start dates

Fall and Spring semesters are 14 weeks (12 weeks in Summer)

High school diploma required

Minimum age is 16

No English language requirement; students will be assessed and placed upon arrival

6 levels of instruction from beginner to advanced

20 hours of instruction per week (23 hours in Summer)

Progression Requirements

Direct Undergraduate Admission

Completion of Academic English Level 6 with no grades below C-

International Year One


4-Semester Pathway

Completion of Academic English Level 4 with no grades below C-

Graduate Pathway Programs

Completion of Academic English level 4 with no grades below B

Start Dates		
Fall 2020	Spring 2021	Summer 2021
Aug 16, 2020	Jan 13, 2021	May 19, 2021



INTO Drew University 2020-2021

INTO Drew Undergraduate Scholarships

Region/Country	Award Amount
Africa Drew African Scholar Award	\$10,000
Central and South America Latin America Regional Award	\$10,000
Eastern Europe, Russia and Central Asia Dream Drew Scholarship	\$10,000
Hong Kong Hong Kong Scholar Award	\$10,000
India, Bangladesh, Sri Lanka South Asian Scholar Award	\$7,000
Indonesia Big Apple Award Indonesia	\$8,000
Japan Big Apple Award Japan	\$6,000
Korea Big Apple Award Korea	\$6,000
Malaysia Big Apple Award Malaysia	\$8,000
Middle East and North Africa Big Apple Award Middle East and North Africa	\$10,000
Pakistan Pakistan Scholars Fund	\$7,000
Southeast Asia and Indochina Big Apple Award Southeast Asia and Indochina	\$8,000
Taiwan Big Apple Award Taiwan	\$6,000
Thailand Big Apple Award Thailand	\$6,000
Turkey Drew Turkey Ambassador Scholarship	\$10,000
Vietnam Big Apple Award Vietnam	\$8,000
Western and Central Europe Drew Europe Ambassador Scholarship	\$6,000

Notes: Graduate scholarships available on a case-by-case basis.

Amounts subject to change. Limited awards at maximum value.

Drew Progression Scholarships

\$7,000 Drew Scholarship

- Available for Year 3 and Year 4
- Matriculation to Drew
- 3.25-3.49 GPA at point of matriculation
- After Pathway, renewable for the same amount in Year 3 and 4 if 2.0 GPA is maintained

\$12,000 Dean's Scholarship

- Available for Year 3 and Year 4
- Matriculation to Drew
- 3.5 GPA+ at point of matriculation
- After Pathway, renewable for the same amount in Year 3 and 4 if 2.0 GPA is maintained

Students who earn INTO Drew scholarships for their Pathway program will be eligible to keep those scholarships for the remaining four semesters of study at Drew, providing they make satisfactory academic progress (2.0 GPA).

If a student's INTO Drew scholarship is less than the Drew or Dean's scholarships, the student's INTO Drew scholarship can be replaced by the greater award. Students may receive only one type of scholarship but not both (either an INTO Drew or Dean's/Drew Scholarship).

Pathway students not receiving an INTO Drew scholarship upon entrance will be eligible for a Dean's or Drew Scholarship with a 3.25 GPA or greater in the Pathway program.

ESTIMATED COST OF ATTENDANCE >>

There are two main semesters per academic year (Fall, Spring), each about 16 weeks long with a shorter Summer semester of 14 weeks.

Undergraduate Programs

	International Year One or Unde	Undergraduate Direct			
Program Length	2 Semesters 3 Semesters (Not available for UTP)		1 Semester ²	2 Semesters	
TUITION AND FEES	\$41,880	\$49,295	\$20,940	\$41,880	
Housing and Meals*	\$18,334	\$27,501	\$7,334	\$14,667	
Books and Supplies	\$1,240	\$1,860	\$620	\$1,240	
Insurance	\$2,589	\$3,547	\$1,295	\$2,589	
LIVING EXPENSES	\$22,163	\$32,908	\$9,249	\$18,496	
TOTAL EXPENSES	\$64,043	\$82,203	\$30,189	\$60,376	

Graduate Programs

	Graduate Pathway**	Integrated Master's Program	Graduate Direct ¹		
Program Length	2 Semesters	1 Semester	1 Semester ²	2 Semesters	
TUITION AND FEES	\$31,261	\$17,975	\$16,277	\$29,664	
Housing and Meals*	\$18,334	\$7,883	\$7,334	\$14,667	
Books and Supplies	\$1,050	\$525	\$639	\$1,050	
Insurance	\$1,916	\$1,020	\$958	\$1,916	
LIVING EXPENSES	\$21,300	\$9,428	\$8,931	\$17,633	
	<u> </u>			_	
TOTAL EXPENSES	\$52,561	\$27,403	\$25,208	\$47,297	

Academic English

	Academic English
Program Length	1 Semester
TUITION AND FEES	\$6,561
Housing and Meals*	\$9,167
Books and Supplies	\$620
Insurance	\$958
LIVING EXPENSES	\$10,745
TOTAL EXPENSES	\$17,306

for exact pricing.

For details about Terms and Conditions, Country Scales

All prices are estimated from 2019-20

and are subject to change. Please visit

www.intostudy.com/drew/costs

www.intostudy.com/drew/terms

and English Waivers visit:

Find out more about scholarships www.intostudy.com/drew/scholarships

INTO Drew University 2020–2021

I* Housing and Meals are based on estimated costs and may vary depending on housing selected and personal preference

^{**} Standard Pathway for MFin, MEd and Data Analytics.

¹ Graduate direct tuition is based on \$1,200 per credit.

² One semester for reference only.


HOW TO APPLY

Choose from two easy ways to apply

- 1 Apply via your local INTO educational counselor
- Apply online
 Complete our online application form:

INTO Drew Programs: apply.intostudy.com/drew

Direct Undergraduate and Graduate: drew.edu/apply



DREW

INTO Drew University

36 Madison Avenue Madison, NJ 07940 USA

T: +1 973 408 4961 F: +1 973 408 4960 E: INTOadmissions@drew.edu www.intostudy.com/drew

Find us on:







WeChat



Virtual Campus Tour

Take a campus tour from home with Drew's Virtual Tour at www.drew.edu/tour

INTO

Through innovative partnerships with leading universities, we expand opportunities for higher education, ensuring success and transforming the lives of our students and staff.

INTO SGIVING

Working across the globe, INTO Giving supports projects that increase access to education and improve the quality of teaching and learning. For more information visit **www.into-giving.com**

Discover more online

For counselors:

partnerportal.intoglobal.com/drew

For students:

www.intostudy.com/drew

Connect with us







Education counselor's stamp

INTO_NYD_202021_BROCHURE